

# High Power Wireless-N 600mW Pro Access Point

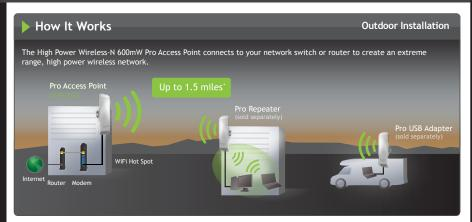
# AP600EX

The Amped Wireless High Power Wireless-N Pro Access Point adds extreme range, high speed Wireless-N access for existing wired networks. With a high power 600mW power amplifier and a high gain directional antenna, the AP600EX is capable of providing up to 1.5 miles\* of wireless coverage. The Pro Access Point features a weatherproof outdoor/indoor enclosure with desktop, wall and pole mounting options. True Plug and Play set up, makes setup as simple as connecting the AP600EX to your router's network port. The AP600EX is great for providing long range wireless coverage for large indoor/outdoor areas or building to building applications.

#### PRO SERIES



### How it Works:





# Performance Comparison:

High Power Amplifiers and Antennas Boost Wireless Performance: (See comparison to standard WiFi devices below)



# PROFESSIONAL ••• WIRELESS COVERAGE UP TO 1.5 MILE\*

# **Key Features**



High Power, Professional Range A 600mW amplifier + High Gain directional antenna provide extreme WiFi coverage over long distances



#### Weatherproof Design

High quality enclosure protects the Pro Access Point for reliable use outdoors or indoors



#### Smart Security Features

Secure your network with professional WiFi security technologies and features



#### Additional Wired Port

Connect an additional networking device, such as a PC, switch or another Pro Access Point



#### Optional External Antenna

Provides an external antenna port for connecting an optional outdoor high gain antenna for more range options




Plug and Play: No Setup Required Simply plug the Pro Access Point into your

Simply plug the Pro Access Point into your router and it automatically configures all necessary settings

#### **High Power Directional Antenna**

Concentrates wireless power in a single directional for more wireless range and performance.



#### **Amped Wireless Technology**

High Power Amplifiers and Antennas boost wireless performance:



High Power Directional Antenna

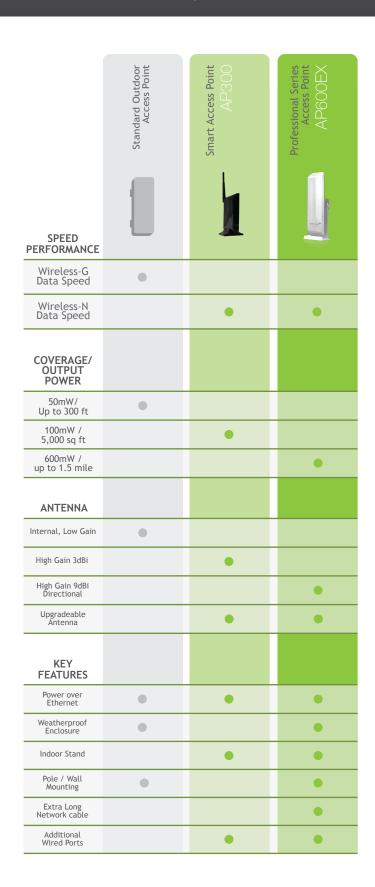
High Power 600mW Wireless Amplifier

Weatherproof Outdoor Enclosure



#### ADD EXTREME INDOOR/OUTDOOR WIFI RANGE TO AN EXISTING NETWORK

# **Product Feature Set** & Performance Comparison:



## **Product Specifications:**

Wireless Standard: 802.11n (Backwards compatible w/ 802.11b/g)

Frequency Band: 2.4 GHz

Wireless Amplifier Power: 600mW Wireless Output Power: Up to 29dBm

Wireless Sensitivity: -95dBm

Wireless Security: WEP, WPA, WPA2, WPA Mixed, WPS

Antennas:

• 1 x High Gain Directional Panel Antenna

• 1 x RJ-RMA Port for Optional External Antenna

• AP: 2 x RJ-45 Ports (PoE, LAN)

• PoE Adapter: 2 x RJ-45 Ports (PoE, Network)

Warranty: 1 Year

#### Setup Requirements:

• A router or network switch with an available network (LAN) port

#### Package Contents:

- 1 x High Power Wireless-N 600mW Pro Access Point
- 1 x Power Over Ethernet Adapter
- 1 x 30 ft PoE Ethernet Cable (To Pro Access Point)
- 1 x 3 ft Ethernet Cable (To Network)
- 1 x Metal Desktop Stand
- 1 x Plastic Pole Strap
- 1 x Metal Pole Clamp
- 1 x Setup Guide
- 1 x CD: Manual

#### Connectors and Ports

▶ High Power Wireless-N 600mW Pro Access Point



Optional External Antenna Port For use with external high gain antennas.

LAN Port

Connect additional wired devices, such as PCs or network switches.

PoE Port

Cconnects to the included PoE Adapter for power.

Power over Ethernet Adapter

Power Adapter

PoE Port



Reset Switch (back) Easy to access.

**Network Port** Connects to a router or network switch.

Designed by Amped Wireless in the USA

**Amped Wireless** www.ampedwireless.com sales@ampedwireless.com (888) 573-8830